

			R E V I S I O N		
REV.	DRAWN BY	ECO No	DESCRIPTION	DATE	APPROVE
Α	M BOYER	DR1622	PRELIMINARY DESIGN BASED ON 333314 THROUGH REV D	2021-Nov-09	J.T.
В	M BOYER		REVISE PER 211109 REVIEW	2021-Nov-10	J.T.
С	M BOYER		REMOVE FACEPLATE	2022-Dec-06	J.T.
D	M BOYER		REMOVE STANDARD BASE VERSION	2023-May-02	D.C.
E	M BOYER		ADD STANDARD BASE AND ALTERNATE HEIGHT COVER	2024-Jan-30	D.C.
F	M BOYER		ADJUST WIDTH OF WALL BASE	2024-Feb-19	D.C.
G	M BOYER		DETAIL TEXTURE INFO AND T1 REVIEW	2024-Apr-08	

TALL VS SHORT COVER EQUATES TO 1.200" VS 1.650" **ENCLOSURE HEIGHT**

333315(x) CONFIGURATIONS					
-T -S -TW -SW					
333315 TALL COVER	1		1		
333315 SHORT COVER		1		1	
333315 STANDARD BASE	1	1			
333315 WALL BASE			1	1	
#4 HiLo SCREW .375"	4	4	4	4	

NOTES: UNLESS OTHERWISE SPECIFIED

- 1. CORNERS DRAWN SHARP TO BE R.005 MAXIMUM.
- 2. EXTERIOR SURFACE TEXTURE TO MT-11020 EXCEPT WHERE NOTED ON SHEETS 2 AND 3.
- 3. INTERIOR SURFACE TEXTURE TO BE: NONE.
- ALL INSIDE RADII .010R. ALL OUTSIDE RADII .020R MAX, UNLESS OTHERWISE SPECIFIED.
- 5. ALL EXTERNAL DIMENSIONS AFFECTED BY THE DRAFT APPLY AT THE LARGE END OF THE FEATURE, AND ALL INTERNAL FEATURES AFFECTED BY THE DRAFT APPLY AT THE SMALL END OF THE FEATURE UNLESS OTHERWISE SPECIFIED.
- 6. 1 DEGREE DRAFT IN THE DIRECTION OF PULL IS PERMISSIBLE UNLESS OTHERWISED SPECIFIED.
- 7. ASSEMBLY SCREWS FOR THE ENCLOSURE INCLUDED.
 MOUNTING SCREWS FOR THE PCB ARE SOLD SEPERATELY.
- 8. MATERIAL / COLOR: ABS PLASTIC IS STANDARD IN BLACK OR WHITE. CUSTOM MATERIALS AND COLORS ARE AVAILABLE UPON REQUEST FOR QUOTE.
- 9. PCB SIZES ARE RECOMMENDATIONS ONLY. FINAL SIZES AND VERIFICATION OF ITS FIT ARE THE SOLE RESPONSIBILITY OF THE CUSTOMER.

ITEM	FILE NAME	DESCRIPTION	MATERIAL	COLOR	QTY.	
1	333315_BASE	333315 WALL - STANDARD	ABS	BLACK or WHITE	1	
2	333315_S-COVER	333315 COVER - STANDARD	ABS	BLACK or WHITE	1	
3	333315_T-COVER	333315 COVER - STANDARD	ABS	BLACK or WHITE	1	
4	333315_WALL-BASE	333315 WALL - STANDARD	ABS	BLACK or WHITE	1	
5	333315_PCB	333315 PCB - REFERENCE	.062" THICK	CUSTOMER SUPPLIED	1	
6	DINM12-RC	UNIVERSAL DIN RAIL ADAPTER	REFERENCE ONLY	CUSTOMER SUPPLIED	2	
7	NO6X375_HILO_SCREW	#6 HiLo X .375" - DIN MOUNT	REFERENCE ONLY	CUSTOMER SUPPLIED	4	
8	NO_4_375_SCREW	No4 HiLo x .375" - PCB	#4 HiLo x 3/8"	INCLUDED	4	

BILL OF MATERIALS

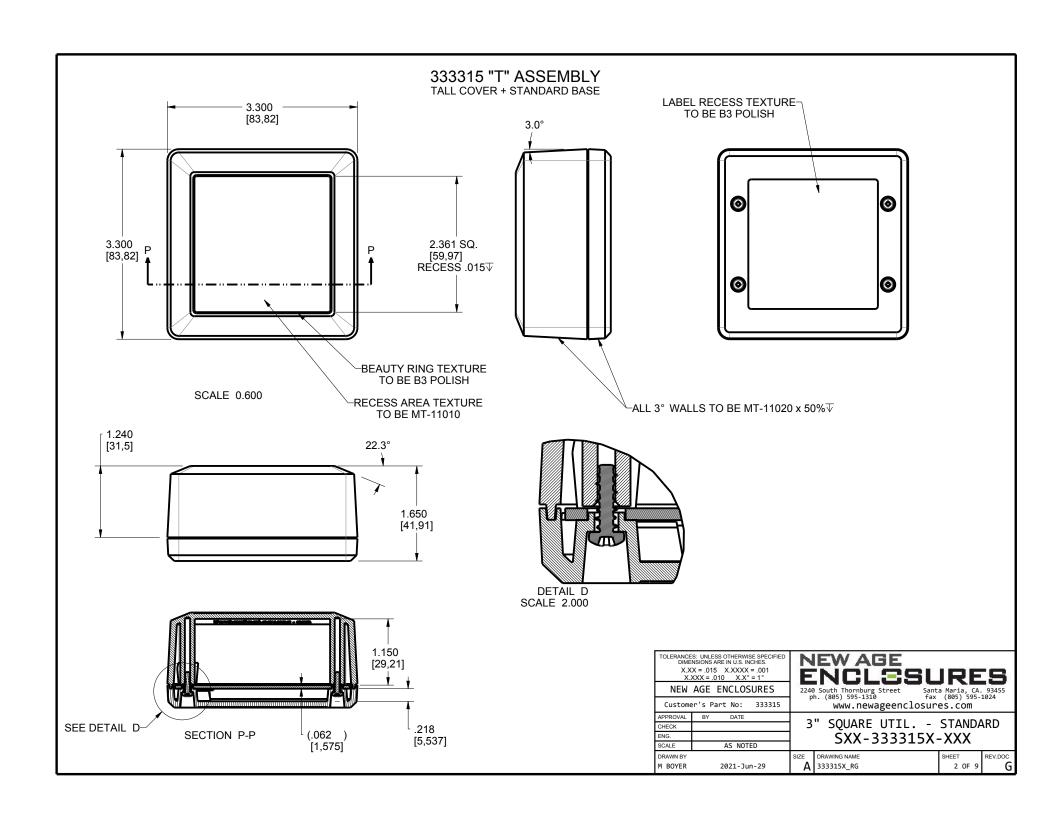
	THIRD ANGLE PROJECTION	TOLERANCES: UNLESS OTHERWISE SPECIFIED DIMENSIONS ARE IN U.S. INCHES			
	\oplus = \exists	X.XX = .015			
DO NOT SCALE DRAWING		NEW	AGE ENCLOSURES		
	NOTICE: THE INFORMATION AND DATA CONTAINED HEREIN IS CONSIDERED	Custome	er's Part No: 333315		
	PROPRIETARY TO ALLTEC INTEGRATED MFG INC & SHALL REMAIN THE EXCLUSIVE	APPROVAL	BY DATE	Γ	
	PROPERTY OF ALLTEC INTEGRATED MFG INC THE HOLDER WILL ASSUME CUSTODY AND	CHECK		l	
	CONTROL THAT THIS DOCUMENT WILL NOT BE COPIED, REPRODUCED, OR	ENG.		l	
	DISCLOSED WITHOUT THE EXPRESS WRITTEN CONSENT OF ALLTEC INTEGRATED MFG INC POSSESSION OF THIS DOCUMENT DOES	SCALE	AS NOTED		
	NOT CONSTITUTE A GRANT TO MANUFACTURE ANY ITEMS.	DRAWN BY		;	
	© 2024	M BOYER	2021-Jun-29	l	

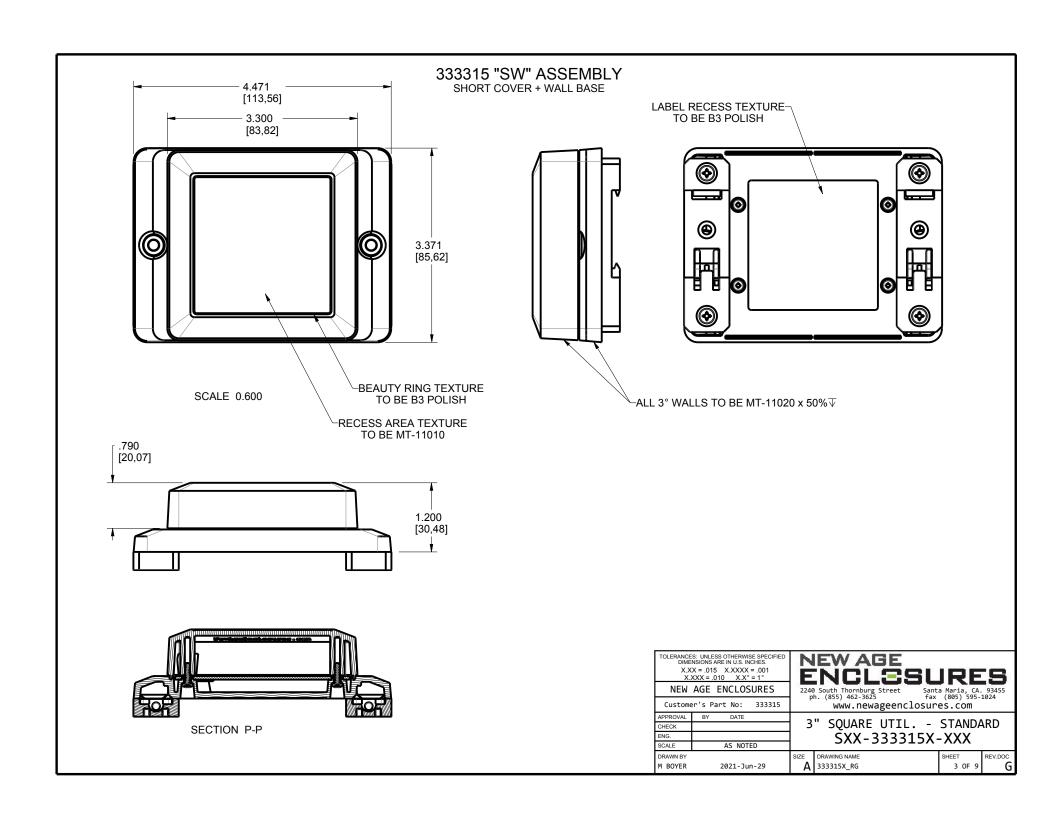
2240 South Thornburg Street ph. (805) 595-1310

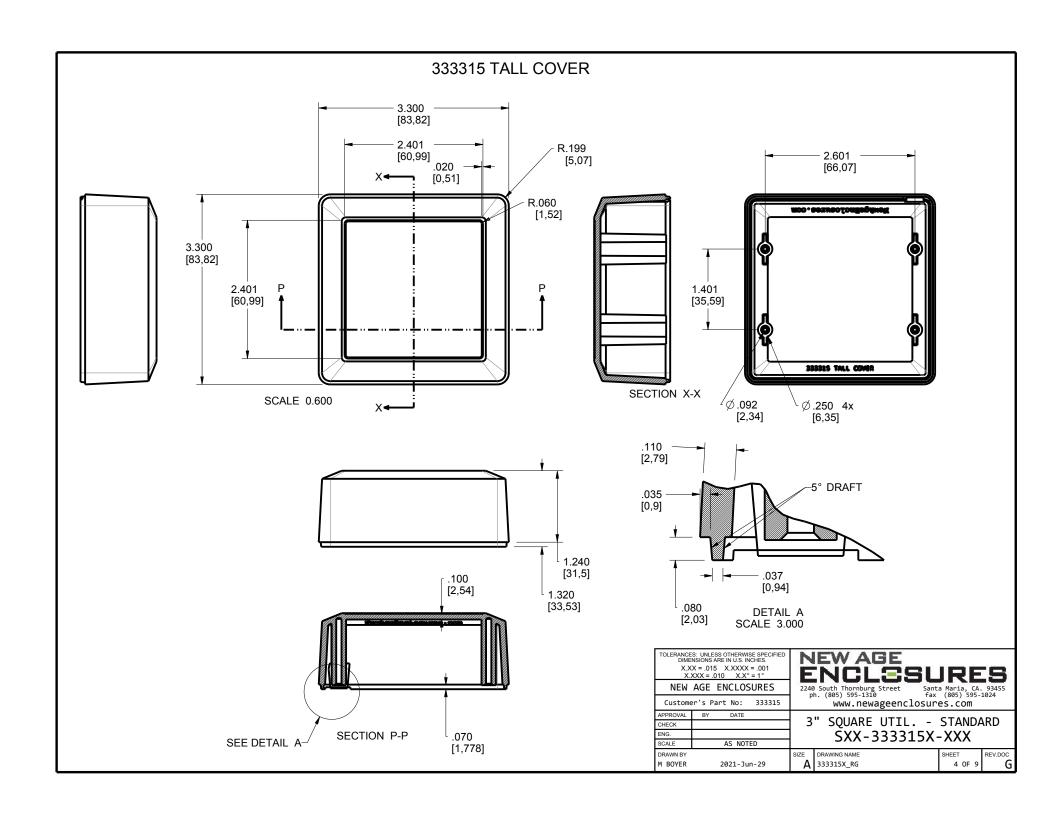
www.newageenclosures.com

3" SQUARE UTIL. - STANDARD SXX-333315X-XXX

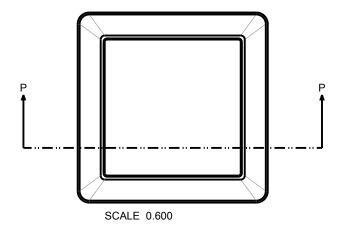
SIZE DRAWING NAME REV.DOC SHEET 333315X RG 1 OF 9

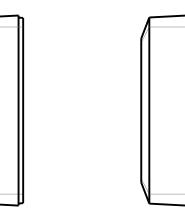


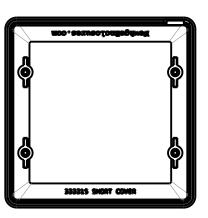


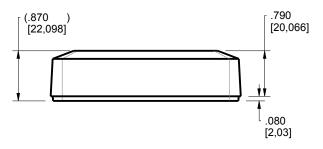


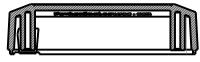
333315 SHORT COVER











SECTION P-P

TOLERANCES: UNLESS OTHERWISE SPECIFIED DIMENSIONS ARE IN U.S. INCHES. X.XX = .015 X.XXXX = .001 X.XXX = .010 X.X° = 1°

NEW AGE ENCLOSURES

Customer's Part No: 333315

APPROVAL BY DATE CHECK ENG. AS NOTED SCALE

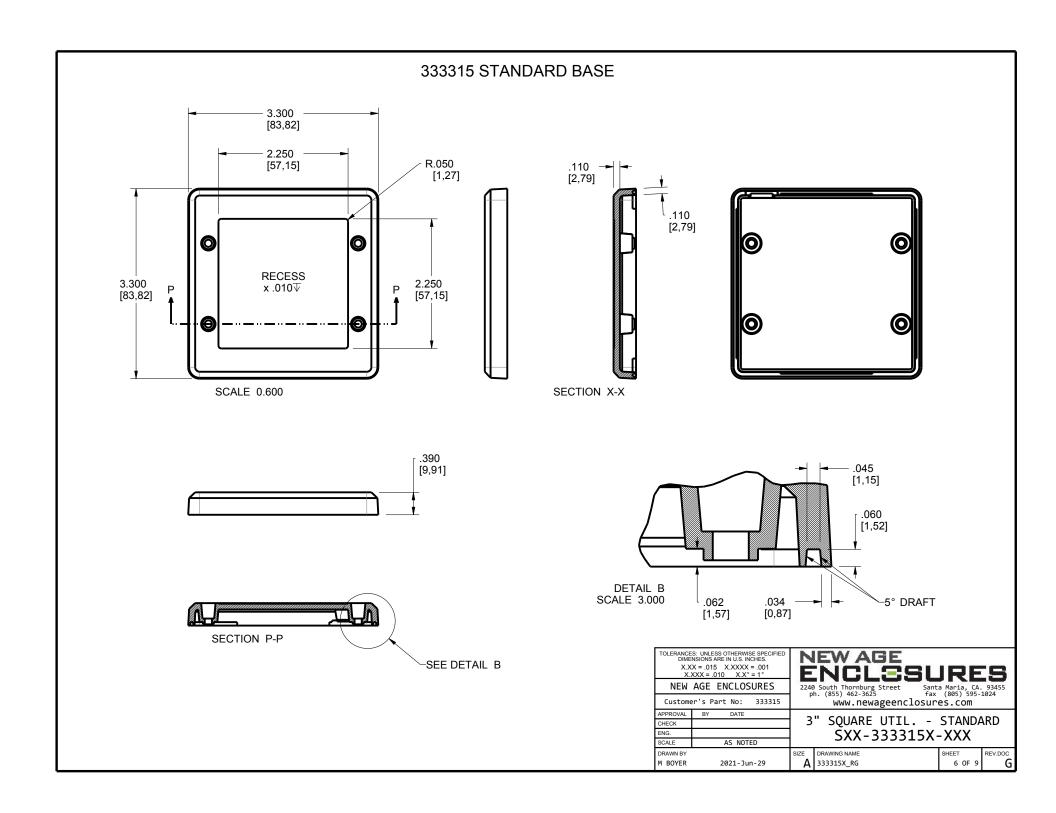
uth Thornburg Street Santa Maria, CA. 93455 855) 462-3625 fax (805) 595-1024 www.newageenclosures.com 2240 South Thornburg Street ph. (855) 462-3625

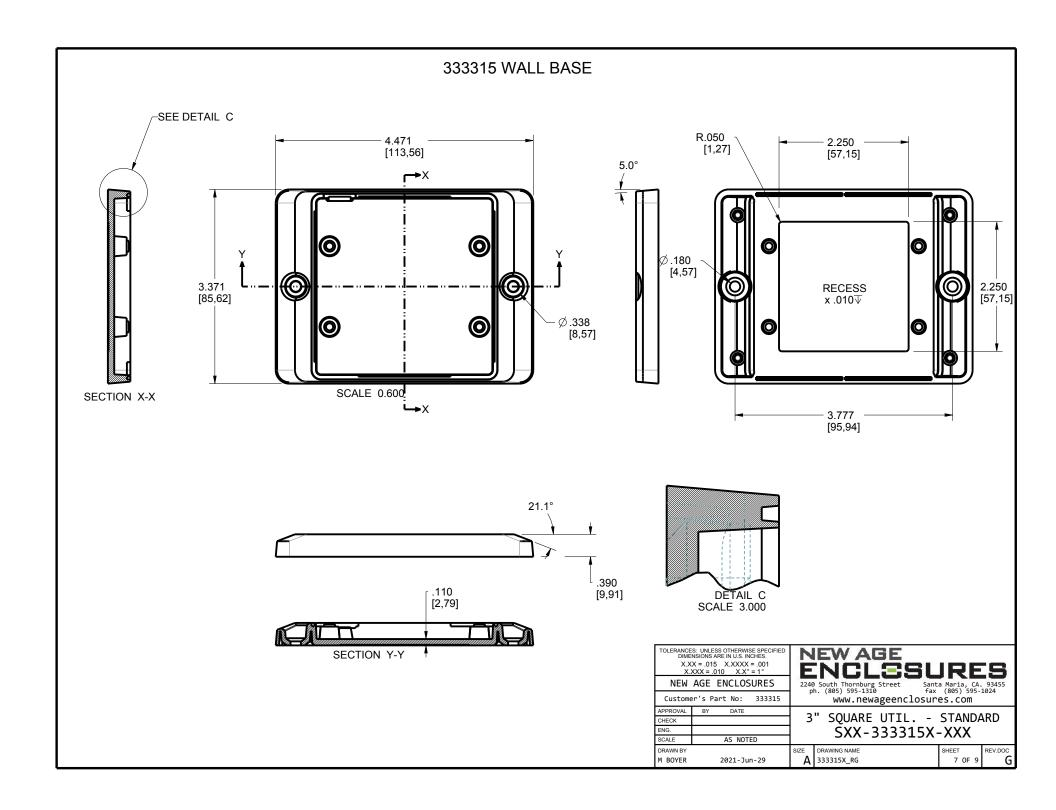
3" SQUARE UTIL. - STANDARD SXX-333315X-XXX

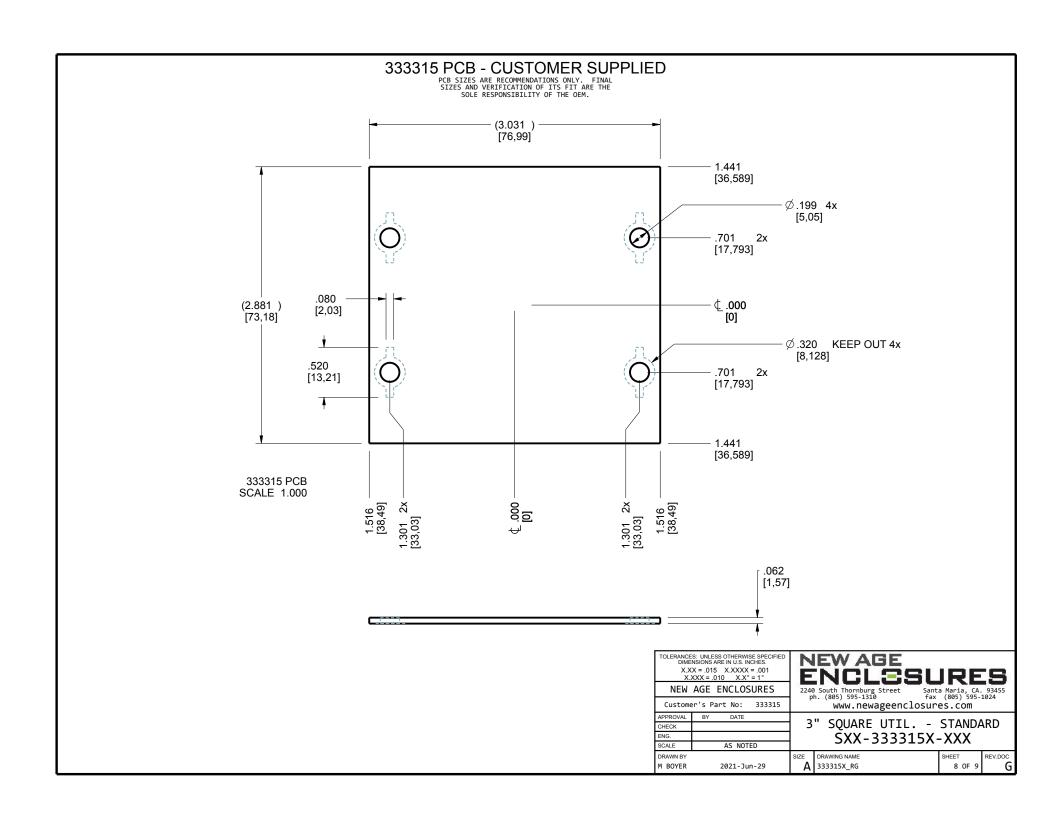
REV.DOC

DRAWN BY M BOYER 2021-Jun-29

SIZE DRAWING NAME 333315X_RG SHEET 5 OF 9








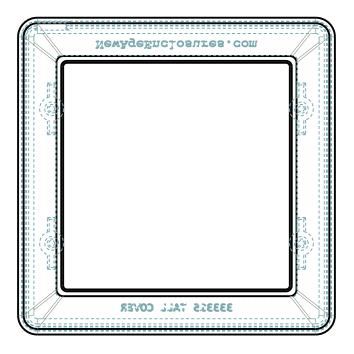
2nd OPERATION DETAILS

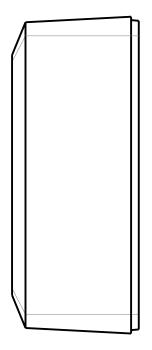
NEW AGE ENCLOSURES DELIVERS YOUR ENCLOSURE MARKET-READY WITH IN-HOUSE CNC MACHINING, PAD PRINTING, ASSEMBLY, AND FULFILLEMENT.

ALL SURFACES AND AREAS ARE AVAILABLE FOR CNC ALTERATION BY NEW AGE ENCLOSURES CALL (805) 595-1310 FOR PRICING AND SCHEDULE.


THE INSIDE RADIUS OF ANY MACHINED FEATURES SHOULD BE NO SMALLER THAN .031"







333315 TALL COVER SCALE 1.000



333315(x) CONFIGURATIONS				
	-T	-S	-TW	-SW
333315 TALL COVER	1		1	
333315 SHORT COVER		1		1
333315 STANDARD BASE	1	1		
333315 WALL BASE			1	1
#4 HiLo SCREW .375"	4	4	4	4

TOLERANCES: UNLESS OTHERWISE SPECIFIE DIMENSIONS ARE IN U.S. INCHES.
X.XX = .015 X.XXXX = .001
X.XXX = .010 X.X° = 1°
NEW ACE ENCLOSURES

NEW AGE ENCLOSURES

Customer's Part No: 333315

-	APPROVAL	BY	DATE	
	CHECK			
	ENG.			
	SCALE		AS NOTED	
	DRAWN BY			

2021-Jun-29

M BOYER

2240 South Thornburg Street ph. (805) 595-1310 www.newageenclosures.com

3" SQUARE UTIL. - STANDARD SXX-333315X-XXX

SXX-333315-XXX COVER - ABS, BLACK STEP NO CUTTER DESCRIPTION FIXTURE ORIENTATION **PROGRAM** 1-C-C1 T2 = .062" EM o1000 326

SIZE DRAWING NAME SHEET REV.DOC A 333315X_RG 9 OF 9